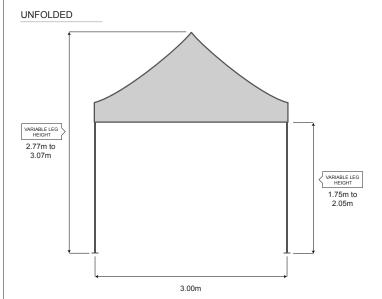
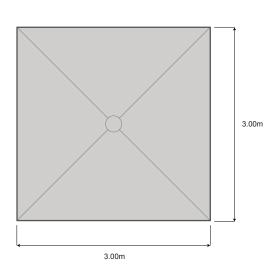


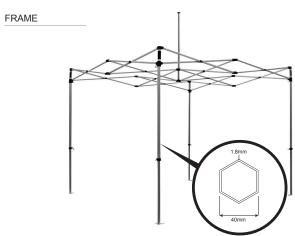
$3M \times 3M$ Heavy Duty Aluminium pop up gazebo data sheet

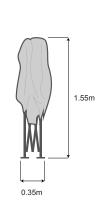
TOP

FOLDED









CM 2-2 Abortision Per Us Comba Consideration		
S40 3x3 Aluminium Pop Up Gazebo Specification Imperial dimensions (feet) are approximate		
Footprint (frontage x depth)	3.00m x 3.00m (10ft x 10ft)	
Weight	Frame only (steelwork only)	20.2kg
	Roof canopy only (material only)	5.4kg
	Side walls only (material only)	10.8kg
	Full kit (includes frame, roof canopy, counter skirt, counter boards)	36.4kg
Number of parts	Frame	1 piece
	Roof canopy	1 piece
	Side walls	4 pieces
Height to apex (variable, 5 leg height settings)	Lowest leg setting	2.77m (9ft)
	Highest leg setting	3.07m (10ft)
Height to bottom of valance (variable, 5 leg height settings)	Lowest leg setting	1.75m (6ft)
	Highest leg setting	2.05m (7ft)
Folded down dimensions (for storage/transportation reference)	1.55m x 0.35m x 0.35m (5ft x 1ft x 1ft)	
Warranty	2 years	
Materials used	Frame legs	40mm diameter hexagonal aluminium, 1.8mm wall thickness. Anodised silver finish.
	Cross bars	28mm x 13mm multi ribbed aluminium extrusion, 1.8mm wall thickness. Anodised silver finish.
	Frame connection points	Injection moulded glass fibre reinforced nylon
	Roof canopy and side walls	500gsm PU coated mesh polyester with PVC coating and heat sealed joins on the inside to ensure complete rain proofing. Fire retardant, conforms to BS 7837 : 1996
Estimated assembly time	5 minutes (2 people)	
Typical uses	Ideal for regular/heavy use. Weekly markets, race meetings, motorsport events, festival trade, exhibitions, marketing and promotion	
Customisable parts	Roof canopy, valance and sidewalls are fully customisable with full colour digital print	
Accessories	Supplied	Frame, wheeled carry bag, tie down kit, roof canopy
	Optional extras	Side walls (3 window walls with roll down blinds, 1 door wall), steel leg weights, heavy duty tie down kit

